Cambridge Lower Secondary Checkpoint

CANDIDATE NAME			
CENTRE NUMBER		CANDIDATE NUMBER	
MATHEMATICS	3		1112/01
Paper 1			October 2021
			1 hour
You must answer	on the question paper.		
You will need:	Geometrical instruments Tracing paper (optional)		

INSTRUCTIONS

- Answer **all** questions.
- Use a black or dark blue pen. You may use an HB pencil for any diagrams or graphs.
- Write your name, centre number and candidate number in the boxes at the top of the page.
- Write your answer to each question in the space provided.
- Do **not** use an erasable pen or correction fluid.
- Do **not** write on any bar codes.
- You should show all your working in the booklet.
- You are **not** allowed to use a calculator.

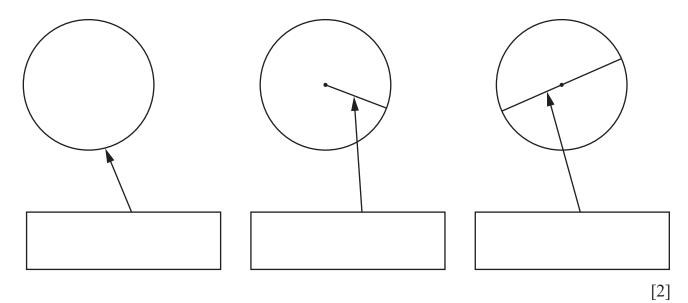
INFORMATION

- The total mark for this paper is 50.
- The number of marks for each question or part question is shown in brackets [].

This document has **16** pages. Any blank pages are indicated.

1 Write $\frac{64}{124}$ in its simplest form.

- [1]
- 2 Write in the boxes the correct name for each part of a circle.



3 All the rows, columns and diagonals add up to 15 in this grid.

3	4	8
10	5	0
2	6	7

Complete this grid so that all of the rows, columns and diagonals add up to 15

-3	12	
	5	
		13

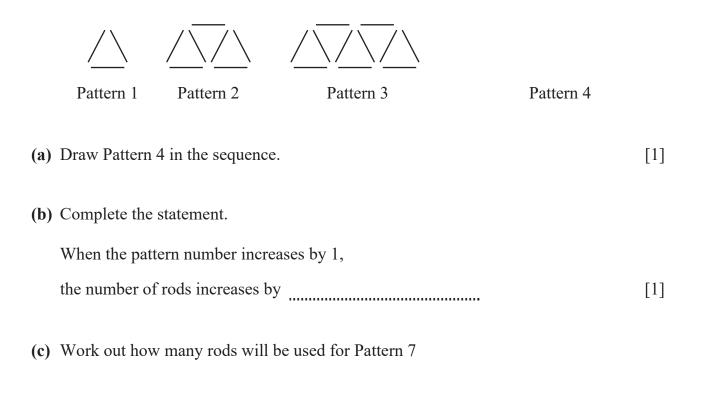
4 Solve.

17 - 3x = 2

x = [2]

[2]

5 The diagram shows the first three patterns of a sequence made from rods.



- Frequency 6 3 0 car bus train walk bicycle Transport
- 6 The bar chart shows how students in Class 7 travel to school.

Tick (\checkmark) to show if these statements are true or false. One has been done for you.

	True	False
There are 40 students in Class 7	\checkmark	
50% of the students travel by car or bus.		
A quarter of the students walk to school.		

7 Write 0.285 as a fraction in its simplest form.

[2]

8 Write these measurements in order of size from smallest to largest.

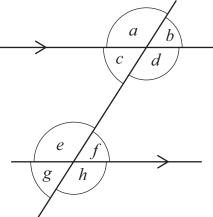
540 m	504 cm	5.04 km	5400 mm		
smallest			largest		
			[1]		

9 Pierre rolls a dice with four sides, numbered 1 to 4 He also throws a coin with two outcomes, H or T.

List all the possible outcomes. One has been done for you. You may not need to use all the rows.

Dice	Coin
1	Н

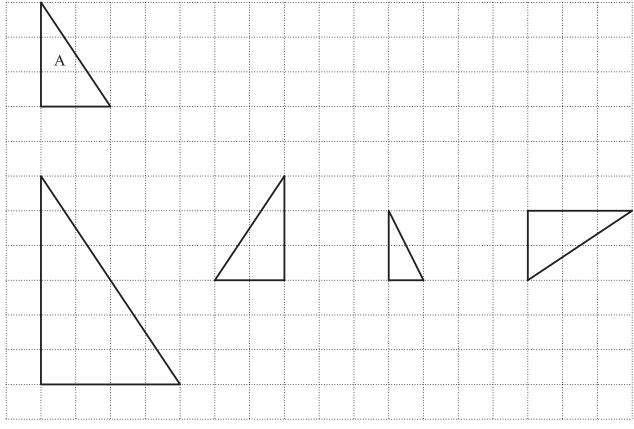
7



Choose one of these words to complete each sentence about the angles in the diagram.

reflex	corresponding	alternate	opposite	right	
Angles b and f are		angles.			
Angles <i>d</i> and <i>e</i> are	;	angles.			[2]
					L-J

11 Draw a ring around **all** the shapes that are congruent to triangle A.



10

12 Work out.

65 ÷ 9

Give your answer correct to two decimal places.

[2]

13 Write a value in the box to make this statement correct.

$$28 \times 10 = 28 \div$$
[1]

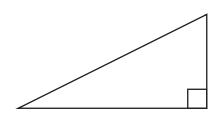
14 (a) Work out.

 2.46×1.3

[2]

(b) Write your answer to part (a) correct to two significant figures.

15 Here is a right-angled triangle.



(a) Sketch two of these right-angled triangles joined together to make a parallelogram. You must mark the right angles in both triangles.

[1]

(b) Sketch two of these right-angled triangles joined together to make a kite. You must mark the right angles in both triangles.

16 Eva measures the mass of 25 children.

She calculates the mean and the median of the masses. Eva makes a mistake when measuring the mass of one child. That child's actual mass is 5 kg greater than Eva's measurement.

Tick (\checkmark) the correct response to each of these statements.

		Must be true	Must be false	Could be true or false
	The correct mean is greater than Eva's mean.			
	The correct median is greater than Eva's median.			
				[1]
17	Complete this statement using consecutive whole numbers			
	$<\sqrt{40}<$			[1]
18	Carlos, Rajiv, Samira and Naomi share a bag of sweets.			
	Carlos eats $\frac{2}{5}$ of the sweets.			
	Rajiv eats $\frac{1}{6}$ of the sweets.			
	Samira and Naomi share the rest of the sweets equally.			
	Work out the fraction of the sweets that Samira gets.			

[3]

19 The first three terms of the sequence $3n^2 - 7n$ are

-4, -2, 6

Write down the first three terms of the sequence $3n^2 - 7n + 3$

, , , [1]

20 Mike conducts an experiment to find out if cars drive at different speeds on different days. He collects data about the speed of cars on the road between 12 pm and 1 pm on two different days.

His data is shown in the back to back stem-and-leaf diagram.

Monday			Tł	nurs	sday	V		
		0	1	5	9			
			23	0	7	7		
		4	3	3	3	4	5	6
		2	4	1	7	9	9	9
9	2	2	5	4	5	8		
8	1	0	6	6				
	5	2	7	4	9			
		3	8	4				

Key: 2 4 1 represents 42 km/h on Monday and 41 km/h on Thursday

(a) Work out the difference in speed between the fastest car on Monday and the fastest car on Thursday.

(b) Mike concludes that the speed of cars is lower when there are more cars on the road.

Explain how the data supports Mike's conclusion.

21 Hassan plays cricket.

The table shows the number of catches he makes in 50 games.

Number of catches	0	1	2	3	4	5
Frequency	8	11	12	13	4	2

(a) Use the table to estimate the probability that he makes exactly **one** catch in the next game he plays.

[1]

(b) Write down the modal number of catches.

[1]

(c) Find the median number of catches.

[1]

22 A hamster eats $\frac{2}{7}$ of a bag of carrots each day.

Work out how many days it takes the hamster to eat 8 whole bags of carrots.

[2]

Work out the value of $5at^2$

[1]

24 Mia has two ribbons.One is 60 cm long and the other is 45 cm long.Mia cuts both ribbons into pieces.All the pieces have the same length.

Find the **greatest** possible length of each piece of ribbon.

_____ cm [1]

25 Here is a number fact.

 $56 \times 94 = 5264$

Use this fact to work out these calculations.

5.6 × 0.94 =

5264 ÷ 0.56 =

[2]

26 Trains travel between two stations.

The distance between the two stations is 200 kilometres.

The average speed of two trains is shown in the table.

Train	Average speed
А	100 kilometres per hour
В	80 kilometres per hour

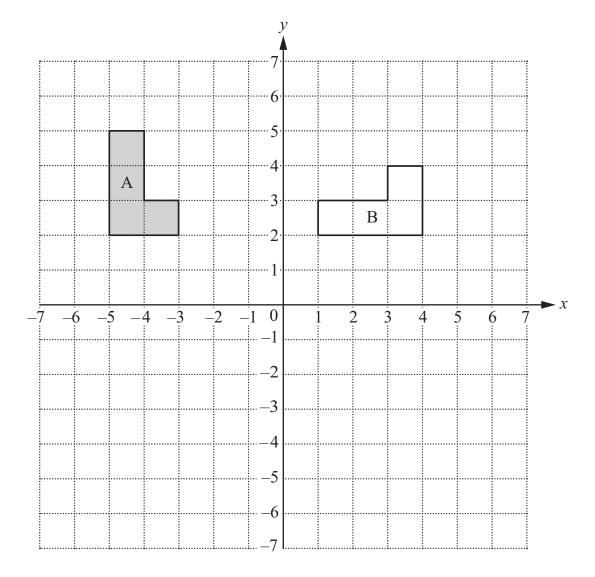
Calculate the difference between the journey times of the two trains. Give your answer in **minutes**.

minutes [2]

27 Write these numbers in order of size, starting with the smallest.

 0.48×10^4 16×10^{-2} $7 \div 10^{-3}$ $175\,000 \div 10^4$

•••••	 	
smallest		largest
		[2]



28 The diagram shows an object A and an image B.

A can be mapped onto **B** using a rotation centre (0,0) followed by a **different** type of transformation.

Complete the descriptions of the two transformations.

First transformation:

Rotation, ______, centre (0,0). Followed by second transformation:

[3]

BLANK PAGE

Permission to reproduce items where third-party owned material protected by copyright is included has been sought and cleared where possible. Every reasonable effort has been made by the publisher (UCLES) to trace copyright holders, but if any items requiring clearance have unwittingly been included, the publisher will be pleased to make amends at the earliest possible opportunity.

To avoid the issue of disclosure of answer-related information to candidates, all copyright acknowledgements are reproduced online in the Cambridge Assessment International Education Copyright Acknowledgements Booklet. This is produced for each series of examinations and is freely available to download at www.cambridgeinternational.org after the live examination series.

Cambridge Assessment International Education is part of the Cambridge Assessment Group. Cambridge Assessment is the brand name of the University of Cambridge Local Examinations Syndicate (UCLES), which itself is a department of the University of Cambridge.